
Reducing Traffic on Chancery Lane

This is a summary of the public consultation for the scheme to reduce through traffic on Chancery Lane.

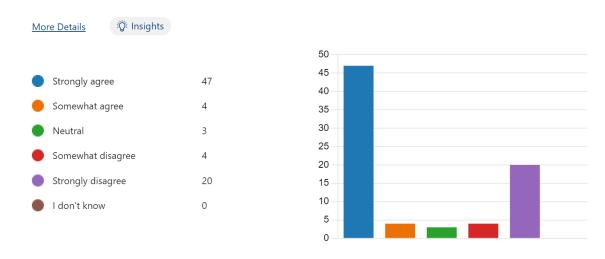
Survey Dates. The survey was open between the 20th February 2023 and the 11th August 2023.

Survey Results: A total of 78 responses were received.

1. Overall, to what extent do you support the removal of through traffic on Chancery Lane permanently?

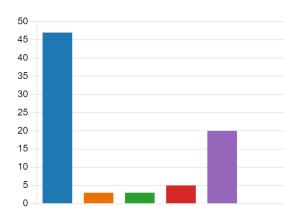


2. To what extent do you agree that the removal of through traffic improves the experience of walking on Chancery Lane?



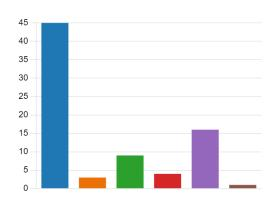
3. To what extent do you agree that the removal of through traffic improves the experience of visiting or spending time on Chancery Lane?





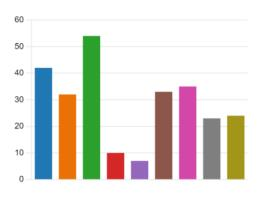
4. To what extent do you agree that the removal of through traffic improves the experience of cycling on Chancery Lane.





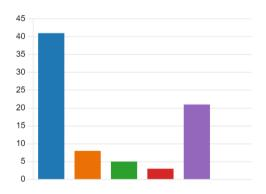
5. What other improvements would you like to see on Chancery Lane.





6. Overall, what type of impact do the traffic changes have on you?

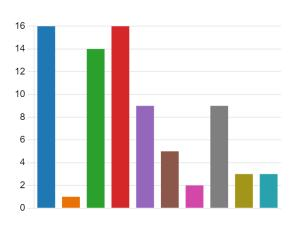




Demographic Questions

7. About you –





8. About you – Are you responding on behalf of an organisation, business or Campaign group?



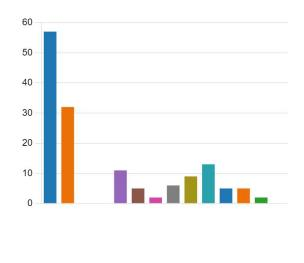
9. About you – Is your organisation, business, campaign group located in the Chancery Lane area?



10. About you - How so you usually travel through the Chancery Lane area?

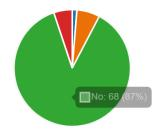
More Details

	Walk / on foot	57
	Bicycle or scooter	32
	Using a wheelchair or adapted c	0
•	Motorcycle or moped	0
	Car, as a driver	11
	Car, as a passenger	5
	Van or lorry	2
	Bus	6
•	Taxi, as a driver	9
	Taxi, as a passenger	13
	Private Hire Vehicle, as a driver	5
•	Private Hire Vehicle, as a passen	5
•	Another type of transport	2
•	I do not travel on this street	0



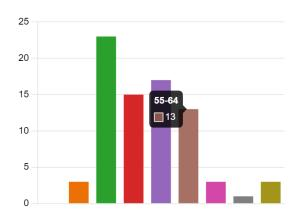
11. About you – Are your day to day activities limited because of a health condition or disability



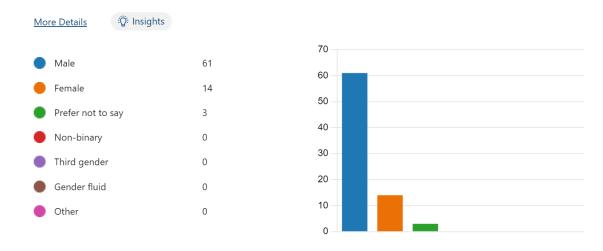


12. About you – Which of the following age groups do you fall within?


More Details Ö Insights				
Under 18		0		
18-24		3		
25-34		23		
35-44		15		
45-54		17		
55-64		13		
65-74		3		
75 and ol	der	1		
Prefer no	t to say	3		



13. About you – What gender do you identify as?



14. About you – if you are responding as an individual, are you pregnant?



Fleet Street Healthy Streets Plan Consultation Question on Chancery Lane

